Verification of UML/OCL Specifications with HOL-OCL

Achim D. Brucker



Information Security, ETH Zurich, Switzerland

Formal Specification and Verification, WS2006 Innsbruck, January 8th, 2007

Achim D. Brucker Verification of UML/OCL Specifications with HOL-OCL

Outline

Motivation

Turning UML/OCL Into a Strong Formal Method

Developing Formal Tools Using Embeddings

HOL-OCL

Conclusions

Bibliography

A B + A B

The Situation Today:

A Software Engineering Problem

- Software systems
 - are becoming more and more complex.
 - used in safety and security critical applications.
- Formal methods are one way to ensure the correctness.
- But, formal methods are hardly used by industry.
 - difficult to understand notation
 - lack of tool support
 - high costs
- Semi-formal methods, especially UML, are
 - widely used in industry, but
 - not strong enough for a formal methodologies.

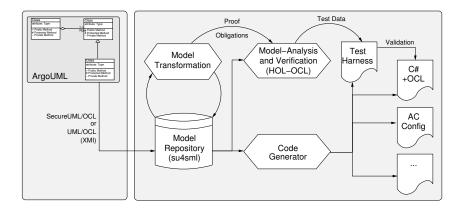
• • = • • =

Is OCL an Answer?

- UML/OCL attracts the practitioners:
 - is defined by the oo community,
 - has a "programming language face,"
 - increasing tool support.
- UML/OCL is attractive to researchers:
 - defines a "core language" for object-oriented modeling,
 - provides good target for oo semantics research,
 - offers the chance for bringing formal methods closer to industry.

Turning OCL into a full-fledged formal methods is deserving and interesting.

Our Vision



Achim D. Brucker Verification of UML/OCL Specifications with HOL-OCL

・ロト ・ (日) ・ (日) ・ (日) ・ (日)

3

Motivation

Turning UML/OCL Into a Strong Formal Method

Developing Formal Tools Using Embeddings

HOL-OCL

Conclusions

Bibliography

Strong Formal Methods

A formal method is a mathematically based technique for the specification, development and verification of software and hardware systems.

- A strong formal method is a formal method supported by formal tools, e. g., model-checkers or theorem provers.
- A semi-formal method lacks both, a sound formal definition of its semantics and support for formal tools.

• • = • • =

Challenges of Formalizing UML/OCL

Only few formal methods are specialized for analyzing object oriented specifications.

- Problems and open questions:
 - object equality and aliasing
 - embedding of object structures into logics
 - referencing and de-referencing, including "null" references
 - dynamic binding
 - polymorphism
 - representing object-oriented concepts inside λ-calculi
 - providing a (suitable, shallow) representation in theorem provers
 - ۰...

(1日) (1日) (1日)

How to proceed

For Turning UML/OCL into a formal method we need

- 1. a formal semantics of UML class diagrams.
 - typed path expressions
 - inheritance
 - ► ...
- 2. a formal semantics of OCL and proof support for OCL.
 - reasoning over UML path expressions
 - large libraries
 - ۰...

Do the UML and OCL standards provide the needed semantics?

何トイヨトイヨト

The Semantic Foundation of OCL

The semantics of OCL 2.0 is spread over several places: Chapter 7 "OCL Language Description" (informative): introduces OCL informally using examples, Chapter 10 "Semantics Described using UML" (normative): presents an "evaluation" environment, Chapter 11 "The OCL Standard Library" (normative): describes the requirements (pre-/post-style) of the library, Appendix A "Semantics" (informative): presents a formal semantics (textbook style), based on the work of Richters.

4 同 ト 4 ヨ ト 4 ヨ ト

The Semantics Foundation of the Standard

We see the formal foundation of OCL critical:

- no normative formal semantics.
- no consistency and completeness check.
- no proof that the formal semantics satisfies the normative requirements.

Nevertheless, we think the OCL standard ("ptc/03-10-14") is mature enough to serve as a basis for a machine-checked semantics and formal tools support.

A B + A B

Motivation

Turning UML/OCL Into a Strong Formal Method

Developing Formal Tools Using Embeddings

HOL-OCL

Conclusions

Bibliography

🗇 🕨 🖉 🕨 🖉 🖻

Defining Semantics

Formal OCL Semantics

Textbook Semantics	Machine Checkable Semantics		
 good to communicate no calculi	Language Research Language Analysis Language Consistency 	Applications Verification Refinement Specification Consistency 	
	Analyze Structure of the Semantics, Basis for Tools, Reuseability		

* 部 ト * ヨ ト * ヨ

Textbook Semantics: Example 1

• The Interpretation of "X->union(Y)" for sets (" $X \cup Y$ "):

$$I(\cup)(X,Y) \equiv \begin{cases} X \cup Y & \text{if } X \neq \bot \text{ and } Y \neq \bot, \\ \bot & \text{otherwise.} \end{cases}$$

 This is a strict and lifted version of the union of "mathematical sets".

∃ → < ∃</p>

Textbook Semantics: Example 2

The Interpretation of the logical connectives:

b_1	b_2	b_1 and b_2	b_1 or b_2	$b_1 \operatorname{xor} b_2$	b_1 implies b_2	not b_1
false	false	false	false	false	true	true
false	true	false	true	true	true	true
true	false	false	true	true	false	false
true	true	true	true	false	true	false
false	\perp	false	\perp	\perp	true	true
true	\perp	\perp	true	\perp	\perp	false
\perp	false	false	\perp	\perp	\perp	\perp
\perp	true	\perp	true	\perp	true	\perp
\perp	\perp	\perp	\perp	\perp	\bot	\perp

A B + A B

A 1

Textbook Semantics: Summary

- Usually "Paper-and-Pencil" work in mathematical notation.
- Advantages
 - Useful to communicate semantics.
 - Easy to read.
- Disadvantages
 - No rules, no laws.
 - Informal or meta-logic definitions ("The Set is the mathematical set.").
 - It is easy to write inconsistent semantic definitions.

A B M A B M

Machine-checked Semantics: Example 1

• The Interpretation of "X->union(Y)" for sets (" $X \cup Y$ "):

->union ≡ lift₂(strictify(λX . strictify(λY . [X¹∪Y])).

- We make concept like "strict" and "lifted" explicit, i. e.,
 - Strictifying:

strictify $f x \equiv \text{if } x = \bot \text{ then } \bot \text{ else } f x$

• Datatype for Lifting: $\alpha_{\perp} := \lfloor \alpha_{\perp} \rfloor$ down and

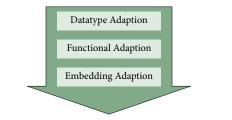
$$\begin{bmatrix} x \\ x \end{bmatrix} \equiv \begin{cases} v & \text{if } x = \lfloor v \rfloor, \\ \varepsilon x. \text{ true otherwise.} \end{cases}$$

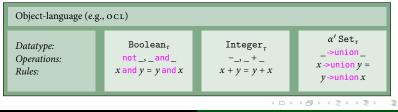
Machine-checked Semantics: Example 2

Defining the core logic (Strong Kleene Logic):

not $_$ \equiv lift₁ strictify(λx . $\neg x^{\uparrow}$) $_$ and $_$ \equiv lift₂ ($\lambda x y$. if (def x) then if (def y) then $[x^{\gamma} \wedge [y^{\gamma}]]$ else if x^{\uparrow} then \perp else, false. else if (def y) then if \sqrt{y} then \perp else, false, else \perp) $_$ or $_$ $\equiv \lambda x y$. not(not x and not y) implies $= \lambda x y$. (not x) or y

Meta-language (e.g., HOL)						
Datatype: Operations: Rules:	bool $\neg _ \land _ \land _$ $x \land y = y \land x$	$ \begin{array}{c} \text{int} \\ \xrightarrow{-}, -+, \\ x + y = y + x \end{array} $	$\alpha' \text{ set}$ $ _ \cup _, _ \in _$ $ x \cup y = y \cup x$			





Achim D. Brucker Verification of UML/OCL Specifications with HOL-OCL

Machine-Checked Semantics: Summary

Motivation: Honor the semantical structure of the language.

- A machine-checked semantics
 - conservative embeddings guarantee consistency of the semantics.
 - builds the basis for analyzing language features.
 - allows incremental changes of semantics.
- Many theorems, like "A->union B = B->union A" can be automatically lifted based on their HOL variants.
- As basis of further tool support for
 - reasoning over specifications.
 - refinement of specifications.
 - automatic test data generation.

🗇 🕨 🖉 🖻 🕨 🖉 🖻

Motivation Turning UML/OCL Into a Strong Formal Method Dev

But is This Semantics Compliant?

- Compliance to the textbook semantics:
 - We can introduce a semantic mapping

 $\operatorname{Sem}[x] \equiv x$

explicitely and prove formally (within our embedding):

$$\operatorname{Sem}[\operatorname{not} X] = \begin{cases} [\neg \operatorname{Sem}[X] \gamma] & \text{if } \operatorname{Sem}[X] \gamma \neq \bot, \\ \bot & \text{otherwise.} \end{cases}$$

• Compliance to the normative requirements, e.g.:

post: result = (self->size() = 0)

🗇 🕨 🖉 🖻 🕨 🖉 🖻

Proving Requirements

isEmpty() : Boolean

Is self the empty collection?

post: result = (self->size() = 0)

Bag

done

(1日) (1日) (1日)

Motivation

Turning UML/OCL Into a Strong Formal Method

Developing Formal Tools Using Embeddings

HOL-OCL

Conclusions

Bibliography

● ▶ ▲ 臣 ▶ ▲ 臣

HOL-OCL



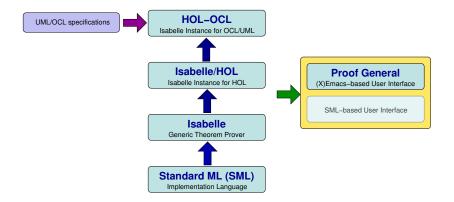
- a formal, machine-checked semantics for OCL 2.0,
- an interactive proof environment for OCL,
- servers as a basis for examining extensions of OCL,
- publicly available:
 - http://www.brucker.ch/projects/hol-ocl/.

The Technical Design of HOL-OCL

- Reusability:
 - Reuse old proofs for class diagrams constructed via inheritance introduction of new classes.
 - Extensible semantics approach.
- *Representing semantics structurally:*
 - Organize semantic definitions by certain combinators capturing the semantical essence (e.g. lifting and strictness).
 - Automatically construct theorems out of uniform definitions.

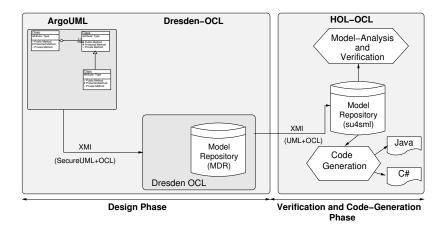
• • = • • =

System Architecture: Overview



イロト イポト イヨト イヨト

The HOL-OCL Workflow



イロト 不得 トイヨト イヨト

Э

HOL-OCL Example

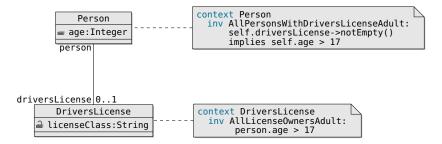


Figure: A simple model of vehicles and licenses

イロト イワト イヨト イヨ

HOL-OCL Demo

Achim D. Brucker Verification of UML/OCL Specifications with HOL-OCL

イロト イロト イヨト イヨト

Motivation

Turning UML/OCL Into a Strong Formal Method

Developing Formal Tools Using Embeddings

HOL-OCL

Conclusions

Bibliography

● ▶ ▲ 臣 ▶ ▲ 臣

What Do We Gain for the OCL community

A machine-checked formal semantics should be a "first class" citizen of the next OCL standard.

- UML/OCL could be used for accredited certification processen, e. g., Common Criteria,
- this would open the door for a wide range of semi-formal and formal tools.
- whereas formalizing to early, can kill the standardization process, for OCL the time is ripe.
- We provide a formal tool-chain for OCL including code-generators, transformation tools and a theorem prover.


何トイヨトイヨト

What Do We Show for the Formal Methods People

Formal tools for object-oriented systems can be developed using the conservative, shallow embedding technique.

- A shallow embedding can be used for defining the semantics of an object-oriented specification language.
- Defining the semantics, and also building tools, in an conservative way, i. e., without using axioms, is feasible.
- A conservative embedding technique is useful to compare different semantical variants and possible language extensions.
- A formalization of a real-world, i. e., defined by an industrial committee, standard of a specification language is possible

Our Vision: Where are we?



Achim D. Brucker Verification of UML/OCL Specifications with HOL-OCL

《曰》《卽》《臣》《臣》

Э

- The Isabelle/HOL-OCL website, Mar. 2006.
- A. D. Brucker and B. Wolff.
 HOL-OCL: Experiences, consequences and design choices.
 In J.-M. Jézéquel, H. Hussmann, and S. Cook, editors, UML 2002: Model Engineering, Concepts and Tools, number 2460, pages 196–211. Dresden, 2002.
- A. D. Brucker and B. Wolff.
 A proposal for a formal OCL semantics in Isabelle/HOL.
 Number 2410, pages 99–114. Hampton, VA, USA, 2002.
- A. D. Brucker and B. Wolff.
 Using theory morphisms for implementing formal methods tools.
 In H. Geuvers and F. Wiedijk, editors, *Types for Proof and*
 - Programs, number 2646, pages 59–77. Nijmegen, 2003.

イロト イポト イヨト イヨ

UML 2.0 OCL specification, Oct. 2003. Available as омд document ptc/03-10-14.

M. Richters.

A Precise Approach to Validating UML Models and OCL Constraints.

PhD thesis, Universität Bremen, Logos Verlag, Berlin, BISS Monographs, No. 14, 2002.

A B > A B

Appendix

A Short Introduction to UML/OCL

The OCL Standard

Formal Background

Achim D. Brucker Verification of UML/OCL Specifications with HOL-OCL

何 ト イ ヨ ト イ ヨ

The Unified Modeling Language (UML)

- visual modeling language
- many diagram types,
 - e.g.
 - class diagrams (static)
 - state charts (dynamic)
 - use cases
- object-oriented development
- industrial tool support
- OMG standard with semi-formal semantics

Are UML diagrams enough to specify OO systems formally?

- The short answer:
 - UML diagrams are not powerful enough for supporting formal reasoning over specifications.
- The long answer: We want to be able to
 - verify (proof) properties
 - refine specifications
- Thus we need:
 - a formal extension of UML.

The Object Constraint Language (OCL)

- based on first-order logic with equality and typed set theory
- designed for annotating UML diagrams
- in the context of class-diagrams:
 - preconditions
 - postconditions
 - invariants
- can be used for other diagrams too (not discussed here)

.

List of Glitches

- We found several glitches:
 - inconsistencies between the formal semantics and the requirements
 - missing pre- and postconditions
 - wrong (e.g., to weak) pre- and postconditions
 - ▶ ...
- and examined possible extensions (open problems):
 - operations calls and invocations
 - smashing of datatypes
 - equalities
 - recursion
 - semantics for invariants (type sets)
 - ٠...

何 ト イヨ ト イヨ ト

Shallow vs. Deep Embeddings

Representing the logical operations or and and via a

- shallow embedding:
 - Direct definition of the semantics, e.g. each construct is represented by some function on a semantic domain.

 $x \text{ and } y \equiv \lambda e. \ x e \land y e \qquad x \text{ or } y \equiv \lambda e. \ x e \lor y e$

deep embedding:

The abstract syntax is presented as a datatype and a semantic function *I* from syntax to semantics. *expr* = var var | *expr* and *expr* | *expr* or *expr*

and the explicit semantic function *I*:

$$I[[\operatorname{var} x]] = \lambda e \cdot e(x)$$

$$I[[\operatorname{xand} y]] = \lambda e \cdot I[[x]] e \wedge I[[y]] e$$

$$I[[\operatorname{xor} y]] = \lambda e \cdot I[[x]] e \vee I[[y]] e$$