An Interactive Proof Environment for Object-oriented Specifications

brucker@inf.ethz.ch http://www.brucker.ch/

Achim D. Brucker

Information Security, ETH Zurich, Switzerland

March 9th, 2007

Motivation

The Situation Today

A Software Engineering Problem

- Software systems
 - are becoming more and more complex and
 - are used in safety and security critical applications.
- Formal methods are one way to increase their reliability.
- But, formal methods are hardly used by mainstream industry:

A Proof Environment for oo Specifications

- difficult to understand notation
- lack of tool support
- high costs
- Semi-formal methods, especially UML,
 - are widely used in industry, but
 - they lack support for formal methodologies.

Contribution

We Address Some of These Criticisms

Motivation

We formalize UML/OCL and provide tool support

- Our solution is formal
- Our solution is based on a standard widely used in industry
- Our solution has tool support

Contributions

Achim D. Brucker (ETH Zurich)

- Theory:
 - A formal semantics for constrained oo data structures
 - An extensible, type-safe representation of object-structures in HOL,
 - A formal semantics for oo constraint languages
 - Proof calculi for a three-valued logic over path expressions
- Practice:
 - A machine checked semantics for OCL 2.0
 - A framework for analyzing oo specifications
 - A datatype package for oo data structures,
 - HOL-OCL, an interactive theorem prover for UML/OCL

March 9th, 2007

UML/OCL in a Nutshell

The Unified Modeling Language (UML)

Outline

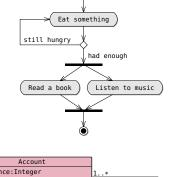
- UML/OCL in a Nutshell
 - The Unified Modeling Language (UML)
 - The Object Constraint Language (OCL)
- Formalization of UML and OCL
 - Formalization of UML
 - Formalization of OCL

Conclusions and Outlook

- Contributions
- Conclusions
- Outlook

• Visual modeling language

- Object-oriented development
- Industrial tool support
- OMG standard
- Many diagram types, e.g.
 - activity diagrams
 - class diagrams
 - ...





Achim D. Brucker (ETH Zurich) A Proof Environment for oo Specifications March 9th, 2007 Achim D. Brucker (ETH Zurich) A Proof Environment for oo Specifications March 9th, 2007 UML/OCL in a Nutshell The Object Constraint Language (OCL) UML/OCL in a Nutshell The Object Constraint Language (OCL) The Object Constraint Language (OCL)

- Textual extension of the UML
- Allows for annotating UML diagrams
- In the context of class-diagrams:
 - invariants
 - preconditions
 - postconditions
- Can be used for other diagrams



Account	
a balance:Integer a id:Integer	1*
<pre>getId():Integer getBalance():Integer deposit(a:Integer):Boolean withdraw(a:Integer):Boolean</pre>	accounts
X	
<pre>context Account::deposit(a:Int pre: 0 < a post: balance = balance@pre- and id = id@pre</pre>	<u> </u>

OCL by Example

• Class invariants:

context Account inv: 0 <= id</pre>

• Operation specifications:

context Account::deposit(a:Integer):Boolean pre: 0 < a

post: balance = balance@pre + a

• A "uniqueness" constraint for the class Account:

context Account inv:

Account::allInstances()

->forAll(a1,a2 | a1.id = a2.id implies a1 = a2)

OCL context

OCL keywords

UML path expressions

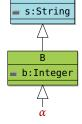
8

Formalization of UML and OCL How to Proceed? Turning UML/OCL into a formal method	Formalization of UML and OCL Formalization of UML Outline
 A formal semantics of UML class models typed path expressions inheritance dynamic binding A formal semantics of OCL and proof support for OCL reasoning over UML path expressions large libraries three-valued logic 	 UML/OCL in a Nutshell Formalization of UML and OCL Formalization of UML Formalization of OCL Conclusions and Outlook
Achim D. Brucker (ETH Zurich) A Proof Environment for 00 Specifications March 9th, 2007 9 Formalization of UML and OCL Formalization of UML A Semantics of Typed Path Expressions	Achim D. Brucker (ETH Zurich) A Proof Environment for 00 Specifications March 9th, 2007 10 Formalization of UML and OCL Formalization of UML Representing Class Types
Question: What is the semantics of self.s? Access the value of the attribute s of the object self.	The "extensible records" approach We assume a common superclass (0).

- Formalizing type safe path expressions requires
 - a HOL representation of class types
 - HOL functions for accessing attributes
 - support for inheritance and subtyping
- After adding new classes to a model
 - there is no need for re-proving
 - definitions can be re-used
- Goal: a type-safe object store, supporting modular proofs

- The uniqueness is guaranteed by a *tag type*, e.g.:

$$O_{tag} \coloneqq classO$$



• Construct class type as tuple along inheritance hierarchy

$$\boldsymbol{\alpha} \ B \coloneqq (O_{tag} \times oid) \times \Big((A_{tag} \times \texttt{String}) \times \big((B_{tag} \times \texttt{Integer}) \times \boldsymbol{\alpha}_{\perp} \big)_{\perp} \Big)_{\perp}$$

where $__{\perp}$ denotes types supporting undefined values.

12

Formalization of UML and OCL Formalization of UMI

Representing Class Types: Summary

- Advantages:
 - it allows for extending class types (inheritance),
 - subclasses are type instances of superclasses

• However, it has a major disadvantage:

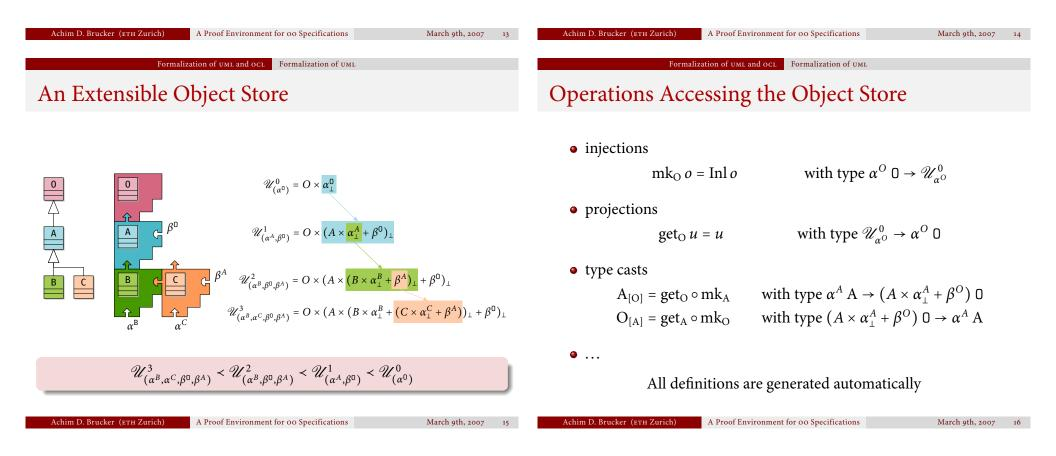
• modular proofs are only supported for one extension per class

- ⇒ it allows for modular proofs, i. e., a statement $\phi(x :: (\alpha B))$ proven for class B is still valid after extending class B.
- A s:String B b:Integer

A Universe Type

A universe type represents all classes

- supports modular proofs with arbitrary extensions
- provides a formalization of a extensible typed object store



Does This Really Model Object-orientation?

For each UML model, we have to show several properties:

Outline

UML/OCL in a Nutshell
 Formalization of UML and OCL

 Formalization of UML
 Formalization of OCL

 Conclusions and Outlook

Achim D. Brucker (ETH Zurich) A Proof Environment for 00 Specifications	March 9th, 2007 17	Achim D. Brucker (ETH Zurich) A Proof Environment for 00 Specifications March 9th, 2007 14
Formalization of UML and OCL Formalization of OCL		Formalization of UML and OCL Formalization of OCL
How to Formalize OCL ?		The OCL Semantics: An Example

The semantic foundation of the OCL standard:

Chapter 11 "The OCL Standard Library" (normative):

describes the requirements (pre-/post-style)

All rules are derived automatically

Appendix A "Semantics" (informative):

presents a formal semantics (paper and pencil)

• The Interpretation of "X->union(Y)" for sets (" $X \cup Y$ "):

$$I(\cup)(X,Y) \equiv \begin{cases} X \cup Y & \text{if } X \neq \bot \text{ and } Y \neq \bot, \\ \bot & \text{otherwise} \end{cases}$$

- This is a
 - lifted (sets can be undefined, denoted by \perp) and
 - strict (the union of undefined with anything is undefined) version of the union of "mathematical sets."

2.0

A Machine-checked Semantics

• Our formalization of "X->union(Y)" for sets (" $X \cup Y$ "):

Formalization of UML and OCL Formalization of OCI

```
_->union_ ≡ \left( \text{strictify}(\lambda X. \text{ strictify}(\lambda Y. [X \cup Y])) \right).
```

- We model concepts like strict and lifted explicit, i. e., we introduce:
 - a datatype for lifting:

 $\alpha_{\perp} \coloneqq \alpha_{\neg} \mid \perp$

• a combinator for strictification:

strictify
$$f x \equiv \text{if } x = \bot \text{ then } \bot \text{ else } f x$$

Is This Semantics Compliant?

• We prove formally (within our embedding):

Sem [[not X]]
$$\gamma = \begin{cases} \Box^{\neg} Sem[[X]]\gamma^{\neg} & \text{if } Sem[[X]]\gamma \neq \bot, \\ \bot & \text{otherwise.} \end{cases}$$

 $lemma "(Sem[[not x]]y) = (if Sem[[x]]y \neq \bot then [\neg [Sem[[x]]y]] else \bot)"$ apply(simp add: OclNot_def DEF_def lifto_def lift1_def lift2_def semfun_def)

done

Achim D. Brucker (ETH Zurich) A Proof Environment for 00 Specifications March 9th, 2007 21	Achim D. Brucker (ETH Zurich) A Proof Environment for 00 Specifications March 9th, 2007 2
Formalization of UML and OCL Formalization of OCL	Conclusions and Outlook
Proving Requirements	Outline
isEmpty() : Boolean (11.7.1-g)	
Is self the empty collection?	
<pre>post: result = (self->size() = 0)</pre>	UML/OCL in a Nutshell
Bag	Formalization of UML and OCL
<pre>lemma (self ->isEmpty()) = ((self, β :: bot)Bag)->size() = 0 apply(rule Bag_sem_cases_ext, simp_all) apply(simp_all add: OCL_Bag.OclSize_def OclMtBag_def OclStrictEq_def</pre>	Conclusions and Outlook
Zero_ocl_int_def ss_lifting') <i>done</i>	

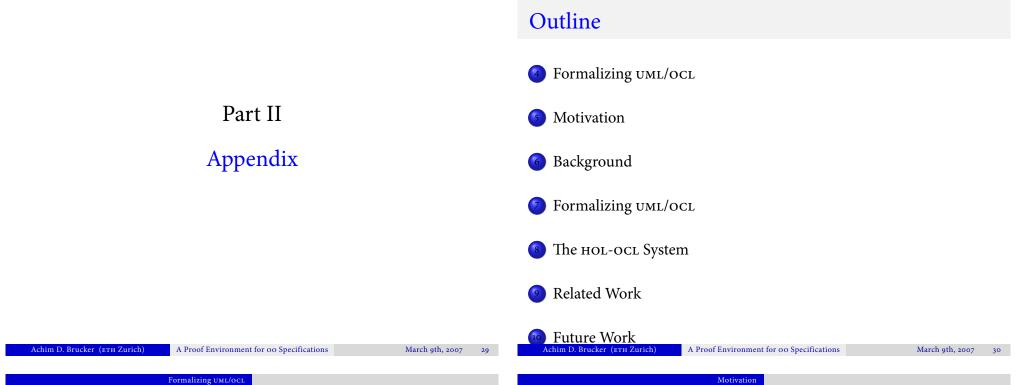
Contributions

Conclusions

- Theory:
 - A formal semantics for constrained oo data structures
 - An extensible, type-safe representation of object-structures in HOL,
 - A formal semantics for oo constraint languages
 - Proof calculi for a three-valued logic over path expressions
- Practice:
 - A machine checked semantics for OCL 2.0
 - A framework for analyzing oo specifications
 - A datatype package for oo data structures,
 - HOL-OCL, an interactive theorem prover for UML/OCL

- It is possible to formalize a real-world standard
- A shallow embedding can be used for defining the semantics of an object-oriented specification language
- Defining the semantics and building tools conservatively is feasible
- A datatype package for object-oriented data structures is feasible

Achim D. Brucker (ETH Zurich) A Proof Environment for 00 Specifications	March 9th, 2007 25	Achim D. Brucker (ETH Zurich) A Proof Environment for 00 Specifications March 9th, 2007 26
Conclusions and Outlook Outlook		Bibliography
Outlook		Bibliography
Our framework provides the foundation for: • Consistency analysis of specifications • Proving refinement • Proving side-conditions of model-transformations • Program verification • Test data generation		 The Isabelle/HOL-OCL website, Mar. 2006. UML 2.0 OCL specification, Oct. 2003. Available as OMG document ptc/03-10-14. OMG Unified Modeling Language Specification, Mar. 2003. (Version 1.5). Available as OMG document formal/03-03-01. M. Richters. A Precise Approach to Validating UML Models and OCL Constraints. PhD thesis, Universität Bremen, Logos Verlag, Berlin, BISS Monographs, No. 14, 2002.



Challenges of Formalizing UML/OCL

Only few formal methods are specialized for analyzing object oriented specifications.

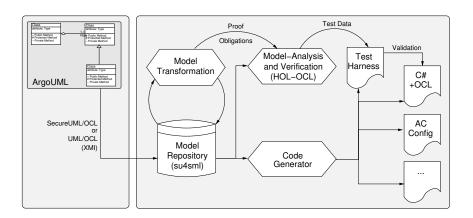
- Problems and open questions:
 - object equality and aliasing
 - embedding of object structures into logics
 - referencing and de-referencing, including "null" references
 - dynamic binding
 - polymorphism
 - representing object-oriented concepts inside λ -calculi
 - providing a (suitable, shallow) representation in theorem provers
 - ...

March 9th, 2007 31

Motivation

Our Vision:

A Tool-supported Formal Software Development Process



The Situation Today

A Software Engineering Problem

- are becoming more and more complex and
- are used in safety and security critical applications.
- Formal methods are one way to increase their reliability.
- But, formal methods are hardly used by mainstream industry:
 - difficult to understand notation
 - lack of tool support
 - high costs
- Semi-formal methods, especially UML,
 - are widely used in industry, but
 - they lack support for formal methodologies.

Why use Formal Methods

There are many reasons for using formal methods:

- safety critical applications, e.g. flight or railway control.
- security critical applications, e.g. access control.
- financial reasons (e.g. warranty), e.g. embedded devices.
- legal reasons, e.g. certifications.

Many successful applications of formal methods proof their success!

Achim D. Brucker (ETH Zurich) A Proof Environment for 00 Specifications March 9th, 2007 33 Achim D. Brucker (ETH Zurich) A Proof Environment for 00 Specifications March 9th, 2007 34 Motivation

Why Formal Methods are not widely accepted ?

- Only a few formal methods address industrial needs:
 - support for object-oriented modeling and programming.
 - formal tool support (model checkers, theorem provers, ...).
 - integration in standard CASE tools and processes.
- Formal methods people and industrial software developer are often speaking different languages.

To tackle these challenges we provide a a formal foundation for (supporting object-orientation) for a industrial accepted specification languages (UML/OCL) [3, 2].

Is OCL an Answer?

- UML/OCL attracts the practitioners:
 - is defined by the oo community,
 - has a "programming language face,"
 - increasing tool support.
- UML/OCL is attractive to researchers:
 - defines a "core language" for object-oriented modeling,
 - provides good target for oo semantics research,
 - offers the chance for bringing formal methods closer to industry.

Turning OCL into a full-fledged formal methods is deserving and interesting.

Are diagrams enough to specify OO systems formally?

- *The short answer:*
 - UML diagrams are not powerful enough for supporting formal reasoning over specifications.
- *The long answer:* We want to be able to
 - verify (proof) properties
 - refine specifications
- Thus we need:
 - a formal extension of UML.

Strong Formal Methods

A formal method is a mathematically based technique for the specification, development and verification of software and hardware systems.

- A strong formal method is a formal method supported by formal tools, e. g., model-checkers or theorem provers.
- A semi-formal method lacks both, a sound formal definition of its semantics and support for formal tools.

Achim D. Brucker (ETH Zurich) A Proof Environment for 00 Specifications March 9th, 2007 37 Achim D. Brucker (ETH Zurich) A Proof Environment for 00 Specifications March 9th, 2007 38 Background

Shallow vs. Deep Embeddings

Representing the logical operations or and and via a

• shallow embedding:

Direct definition of the semantics, e.g. each construct is represented by some function on a semantic domain.

$$x ext{ and } y \equiv \lambda e. \ x e \wedge y e \qquad x ext{ or } y \equiv \lambda e. \ x e \lor y e$$

• deep embedding:

The abstract syntax is presented as a datatype and a semantic function *I* from syntax to semantics.

expr = var var | expr and expr | expr or expr

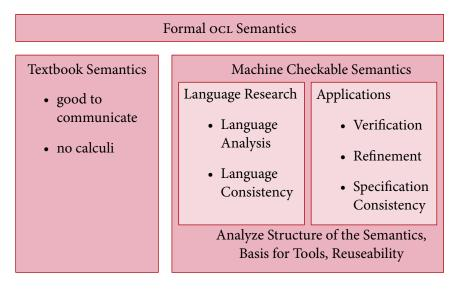
and the explicit semantic function *I*:

$$I[[\operatorname{var} x]] = \lambda e \cdot e(x)$$

$$I[[\operatorname{xand} y]] = \lambda e \cdot I[[x]] e \wedge I[[y]] e$$

$$I[[\operatorname{xor} y]] = \lambda e \cdot I[[x]] e \vee I[[y]] e$$

Defining Semantics



Formalizing UML/OCL The OCL Standard

The Semantic Foundation of OCL

The Semantics Foundation of the Standard

The semantics of OCL 2.0 is spread over several places:

- Chapter 7 "OCL Language Description" (informative): introduces OCL informally using examples,
- Chapter 10 "Semantics Described using UML" (normative): presents an "evaluation" environment.
- Chapter 11 "The OCL Standard Library" (normative): describes the requirements (pre-/post-style) of the library,
- Appendix A "Semantics" (informative): presents a formal semantics (textbook style), based on the work of Richters.

We see the formal foundation of OCL critical:

- no normative formal semantics.
- no consistency and completeness check.
- no proof that the formal semantics satisfies the normative requirements.

Nevertheless, we think the OCL standard ("ptc/03-10-14") is mature enough to serve as a basis for a machine-checked semantics and formal tools support.

Achim D. Brucker (ETH Zurich) A Proof Environment for oo Specifications March 9th, 2007 Achim D. Brucker (ЕТН Zurich) A Proof Environment for oo Specifications March 9th, 2007 Textbook Semantics Formalizing UML/OCL The OCL Standard Formalizing UML/OCL Textbook Semantics: Example

List of Glitches

- We found several glitches:
 - inconsistencies between the formal semantics and the requirements
 - missing pre- and postconditions
 - wrong (e.g., to weak) pre- and postconditions
 - ...
- and examined possible extensions (open problems):
 - operations calls and invocations
 - smashing of datatypes
 - equalities
 - recursion
 - semantics for invariants (type sets)
 - ...

The Interpretation of the logical connectives:

b_1	b_2	b_1 and b_2	b_1 or b_2	$b_1 \operatorname{xor} b_2$	b_1 implies b_2	not b_1
false	false	false	false	false	true	true
false	true	false	true	true	true	true
true	false	false	true	true	false	false
true	true	true	true	false	true	false
false	\perp	false	\perp	\perp	true	true
true	\perp	\perp	true	\perp	\perp	false
\perp	false	false	\perp	\perp	\perp	\perp
\perp	true	\perp	true	\perp	true	\perp
\perp	\perp	\perp	\perp	\perp	\perp	\perp

Textbook Semantics: Summary

• Usually "Paper-and-Pencil" work in mathematical notation.

Formalizing UML/OCL Textbook Semantics

- Advantages
 - Useful to communicate semantics.
 - Easy to read.
- Disadvantages
 - No rules, no laws.
 - Informal or meta-logic definitions ("The Set is the mathematical set.").
 - It is easy to write inconsistent semantic definitions.

Machine-checked Semantics: Example

Defining the core logic (Strong Kleene Logic):

not _ = lift_strictify(λx . $\neg x^{\uparrow}$) $_$ and $_$ \equiv lift₂ ($\lambda x y$. if (def x) then if (def y) then $[x^{\gamma} \land y^{\gamma}]$ else if x^{\uparrow} then \perp else, false. else if (def y) then if \sqrt{y} then \perp else, false, else \perp) _ or _ $\equiv \lambda x y$. not (not x and not y) _ implies _ $\equiv \lambda x y$. (not x) or y

Achim D. Brucker (ETH Zurich) A Proof Environment for 00 Specifications	March 9th, 2007	45	Achim D. Brucker (етн Zurich)	A Proof Environment for 00 Specifications	March 9th, 2007	46
Formalizing UML/OCL Machine-checked Semantics				The HOL-OCL System HOL-OCL		
Machine-checked Semantics: Summary			HOL-OCL			

Motivation: Honor the semantical structure of the language.

- A machine-checked semantics
 - conservative embeddings guarantee consistency of the semantics.
 - builds the basis for analyzing language features.
 - allows incremental changes of semantics.
- Many theorems, like "*A*->union *B* = *B*->union *A*" can be automatically lifted based on their HOL variants.
- As basis of further tool support for
 - reasoning over specifications.
 - refinement of specifications.
 - automatic test data generation.

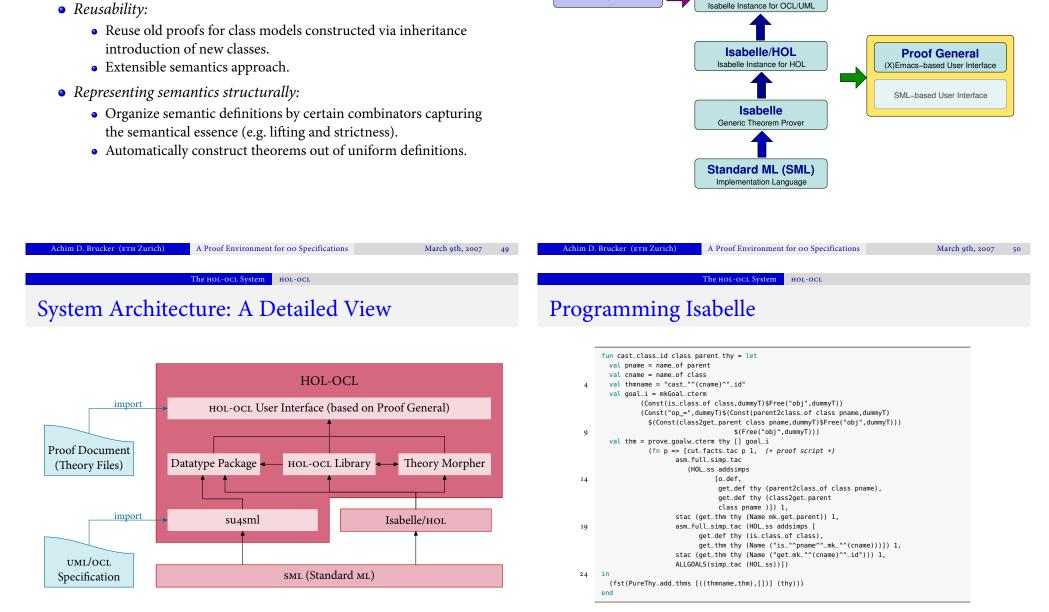
- Based on our formalization of UML and OCL, we use Isabelle for developing a "new" theorem prover: HOL-OCL.
- HOL-OCL provides:
 - a formal, machine-checked semantics for OCL 2.0,
 - an interactive proof environment for OCL,
 - servers as a basis for examining extensions of OCL,
 - publicly available: http://www.brucker.ch/projects/hol-ocl/.

HOL-OCL

The Technical Design of HOL-OCL

System Architecture: Overview

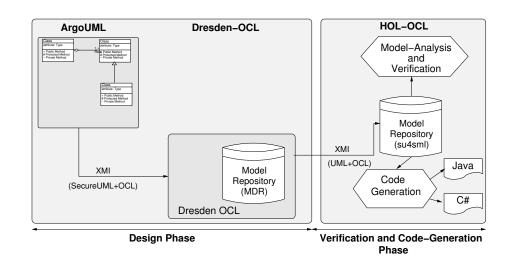
UML/OCL specifications



The HOL-OCL System HOL-OCL

Example 1: Analyzing Redundancies

The HOL-OCL Workflow



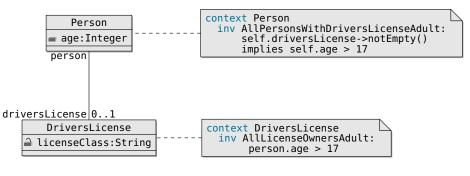


Figure: A simple model of vehicles and licenses

Achim D. Brucker (ЕТН Zurich)	A Proof Environment for oo Specifications		March 9th, 2007
	The HOL-OCL System	Examples	

m D. Brucker (етн Zurich)	A Proof Environment for oo Specifications
	Related Work

March 9th, 2007

Invoice eBank Company R&L classes 8 7 3 13 attributes 5 15 10 27 associations 6 3 5 12 operations 8 7 2 17 generalizations 0 3 0 2 specification (lines) 149 114 210 520 generated theorems 647 1444 1312 2516 time (in seconds) 12 42 49 136

Tools 1/2

Achi

53

	HOL-OCL	KeY	OCLVP
object model	UML	Java	UML
inheritance	single	single	single
extensible	yes	no	no
conservative	yes	no	no
embedding	shallow	pre-compilation	shallow
constraint languge	OCL 2.0	dynamic logic ¹	HOL ²
conservative	yes	no	yes
invariants	semantic/structural	structural	structural
embedding	shallow	pre-compilation	shallow
datatype package	yes	no	no
meta-logic	HOL	dynamic Logic	HOL

¹ frontend for using OCL 1.x as concrete input syntax available

² frontend for using OCL 2.x as concrete input syntax available

55

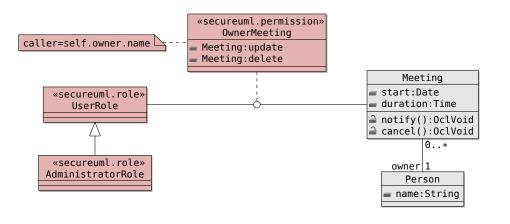
Tools 2/2

	Boogie	Jive	LOOP
object model	C#	Java	Java
inheritance	single	single	single
extensible	no	no	no
conservative	no	yes	
embedding	pre-compilation	pre-compilation	pre-compilation
constraint languge	Spec#	JML	JML
conservative	no	yes	no
invariants	structural	structral	manual
embedding	pre-compilation	shallow	shallow
datatype package	no	no	no
meta-logic	specialized	HOL	HOL

Related Work

Future Work: Security (Access Control)

Develop support for analyzing access control in HOL-OCL.



Verification of Object-oriented Software Future Work

Future Work: Object-oriented Verification

Develop tool-supported, e.g., by extending HOL-OCL, formal methods for object-oriented systems.

A Proof Environment for oo Specifications

Future work in this direction includes

- the development of formal methodologies, e.g., object-oriented refinement.
- the development of methods for source-level verifications.
- the integration of behavioral specifications data-oriented specifications into one consistent formal framework.

Specification-based Testing Future Work

Excursus: HOL-TESTGEN

Achim D. Brucker (ЕТН Zurich)

HOL-TESTGENIS an formal test-case (test-data) generation tool for the specification-based unit and sequence test.

A Proof Environment for oo Specifications

- Built on top of Isabelle/HOL.
- Test specifications are written in HOL.
- Automatic generation of test scripts.
- Many case-studies: red-black trees, firewall policies, ...

test_spec "is_sorted(PUT (l::('a list)))" apply(gen_test_cases PUT) store_test_thm "test_sorting"

gen_test_data "test_sorting" gen_test_script "list_script.sml" test_sorting PUT "myList.sort"

Achim D. Brucker (ETH Zurich)

March 9th, 2007

March 9th, 2007

Future Work: Specification-based Testing

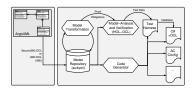
Develop support for analysing access control in HOL-OCL.

Future work in this direction includes

- the integration of (external) automatic decision procedures.
- the development of test-strategies for three-valued specifications.
- The development of domain-specific test-case generation algorithms.

Future Work: Building a Formal (MDE) Toolchain

Building an integrated tool-chain from specification to formal analysis, test-case generation and code-generation.



Future work in this direction includes the development of

- formal model transformation with proof obligations.
- techniques for combining verification and testing.
- techniques for runtime enforcement of specifications.



- My personal interests are centered around:
 - security,
 - formal methods, and
 - software engineering.
- In particular, I want to develop techniques, tools and processes for ensuring
 - correctness,
 - safety, and
 - security

of software and hardware systems.

- 01/2003–03/2007 Research Assistant at the Information Security Group, headed by Prof. David Basin, ETH Zurich, Switzerland.
- 06/2000–12/2002 Research Assistant at the Chair for Software Engineering, headed by Prof. David Basin, Albert-Ludwigs University Freiburg, Germany.
 - 06/2000 Diplom Informatiker (Masters of Computer Science), Albert-Ludwigs University Freiburg, Germany. Title of thesis: Verification of Division Circuits using Word-level Decision-diagrams, supervised by Prof. Dr. Bernd Becker.